

CULLMAN CITY

SCHOOL SYSTEM SNAPSHOT: 2020 EDITION*
301 1st Street N.E. | Cullman, AL 35055 | (256) 734-2233

Superintendent Board Members Dr. Susan Patterson

Jason Neal, Joey Orr, Chris Branham, Suzanne Harbin, Lee Powell

By the Numbers

	Schools ¹	7
¥ī	Students/ADM ²	3,12
×	Free & Reduced Lunch	33%
	Community Eligibility Program	18%
	Number of Route Buses ³	2
-	State-Funded Buses ⁴	0%
	Students Bused	79
Å	Full-Time Employees	346
••	Teachers	192
	Principals/ Assistant Principals	10
	Counselors	7
	Librarians	5
	Other Certified Employees	10
	Support Personnel	122

¹ Schools with enrollment, including Alternative and Career Technical Education



\$2,208,750

Cost of One Month's Operation 5

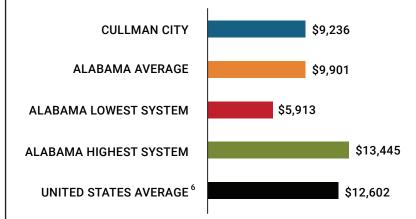


2.91

Number of Months Reserve Balance

Compare Your School System

Total Per-Pupil Expenditures (PPE)



Cullman City

Per Pupil Expenditures

Federal PPE Rank 118
State PPE Rank 133
Local PPE Rank 30



Per Pupil Expenditures among 137 systems

OVERALL SYSTEM RANK 103

² Average Daily Membership

 $^{^{\}rm 3}$ Data collected in FY16 and used for FY18 funding

 $^{^{\}rm 4}$ Percent of school system bus fleet renewal eligible for state funding

 $^{^{\}rm 5}$ Calculation excludes Transportation Fleet Renewal and Public School Fund Capital Outlay

 $^{^{\}rm 6}$ 2017-2018 NEA Rankings of the States

School System Revenue

How was your school system funded?1

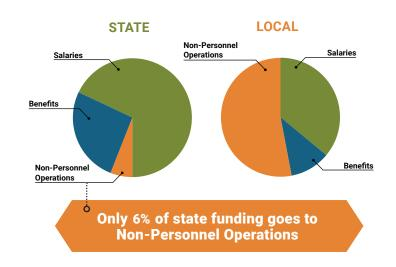


School System Spending

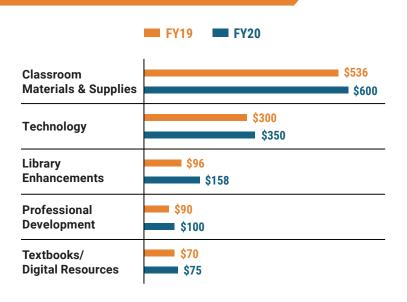
How did your school system spend state & local dollars?

	STATE SPENDING ^{2,3}	LOCAL SPENDING ²
Salaries	\$12,553,103	\$2,772,573
Benefits	\$4,711,042	\$846,583
Non-Personnel Operations	\$1,082,250	\$4,011,795
TOTAL	\$18,346,395	\$7,630,951

Revenues and expenditures may contain nominal variances



Instructional Support



Educational Advancement & Technology Fund



⁴These one-time supplemental funds may be used for repairs and deferred maintenance, classroom instructional supplies, insurance for facilities, transportation, technology and school safety measures.

System Debt

TOTAL DEBT⁵ **DEBT PER STUDENT** \$26,603,772 \$8,506

⁵The debt totals in system audit reports may differ due to audit adjustments



Sally Smith, J.D. **Executive Director**

Lissa Tucker, J.D. Director of Government Relations 43 South Jackson Street Montgomery, Alabama 36104

1-800-562-0601 | AlabamaSchoolBoards.org

² Does not include debt service or capital outlay

³ Includes 10-mill match